



CONTENTS

KLEEMANN Design - The Blue Line Concept

Future Trend Cabins

Modern Life Cabins

Classic Athena Cabins

Panoramic Cabins

Future Doors

Modern Doors

Classic Doors

Ceilings

Future Interior Materials

Modern Interior Materials

Classic Interior Materials



The lift is a unique space in a building. It moves. Therefore it is very different from any other interior space. Based on the lift nature, function and construction materials, the time spent in a lift is probably the most complex experience for anyone in a building.

Our aim at KLEEMANN is to create new, unique sensations for the lift passenger. We try to meet every passenger need and aesthetic demands, irrespectively of building style.

In an effort to maximize passenger satisfaction, we present "KLEEMANN Design", which marks the beginning of the cooperation between KLEEMANN and the world famous designer Mr. Andreas Zapatinas.

"KLEEMANN Design" is something more than a selection of lift cabins, doors, buttons and operating panels. "KLEEMANN Design" is a fresh proposition to move.

"KLEEMANN Design" is a new proposition to live. Composed of three styles, futuristic, modern and classic, "KLEEMANN Design" transforms the lift space into a unique experience for today's user.

We present you unique recommendations of cabins and doors, accompanied by a complete range of materials that gives you the possibility to create your own personal design; your own personal "KLEEMANN Design"!

The choice in lifts is yours. Your first choice in lifts is KLEEMANN.









The Blue Line C o n c e p t

A constitutional element of "KLEEMANN Design" is the "Blue Line Concept".

Blue is the color of tranquility and communication. Line means simplicity and is the easiest way to consolidate two points.

The "Blue Line Concept" is the starting point of "KLEEMANN Design" philosophy. The "Blue Line Concept" forms the union between you and the calmness and safety of your ride. It welcomes you in peace and it moves you, moving all your senses at the same time.

KLEEMANN together with Andreas Zapatinas, design the complete product, taking into account the whole series of interactions with the user. Approaching the lift from the outside you will notice our commitment to quality. The Blue line will guide you, the attractive design of the doors will welcome you and up close you can touch and feel everything. When you enter, you can live in full, the unique space we created in the lift cabin.

This is the "Blue Line Concept"; KLEEMANN's identity line for the new world.





Future Trend C a b i n s



Future Trend The Concept



Andreas Zapatinas is an industrial designer well known for shaping various automobiles mostly for the Fiat, BMW and Alfa Romeo lineup. Recently he is actively designing for Kleemann S.A.

"We see the lift not as just a small square box that moves you up and down but as a means of transportation that provides a unique experience. It's not only the new curved shape and design. Above all, it is the different new feeling you get in the FUTURE TREND cabins. We design the lift as a high tech vehicle that provides you added sensations."

With these sentences, Andreas Zapatinas, the designer of the Future cabins and doors, creates the concept of the new trend; the Future Trend.

At KLEEMANN we welcome you to a new friendly futuristic age. It is the age of designing lifts beyond the prescribed limits, for people who live the feelings and feel the life.





Future Trend T710

andreas zapatinas | design

Patent Pending

CEILING

Type: Special Ceiling T710 (Curved Steel Sheet White with hidden light) Light Type: 2 fluorescent tubes

WALLS

Curved Steel Sheet 850

SHADOW GAPS - DOOR POSTS

Stainless Steel Mirror (Door Posts min 80mm)

FLOOR

Laminate 37372

HANDRAIL

K2 Stainless Steel Mirror

MIRROR

Full Width / Full Width

CAR OPERATING PANEL



Future Trend T510

andreas zapatinas | design

Patent Pending

CEILING

Type: Special Ceiling T510 (Steel Sheet with milky plexiglass) Light Type: 2 fluorescent tubes

WALLS

Steel Sheet RAL 2004

CORNERS - SHADOW GAPS - DOOR POSTS

Stainless Steel Mirror (Door Posts min 130mm)

FLOOR

Special Safety Glass with Stainless Steel Curves RAL 2004


HANDRAIL


K2 Stainless Steel Mirror

MIRROR

Full Width / Full Width

CAR OPERATING PANEL







$\frac{\texttt{Future Trend}}{\texttt{T310}}$

andreas zapatinas | design

Patent Pending

CEILING

Type: Special Ceiling T310 (Curved Steel Sheet White with hidden light and Blue Lines) Light Type: 2 fluorescent tubes, 2 Blue Lines, 4 LED Lines

WALLS

Curved Steel Sheet V56

CORNERS – DOOR POSTS

Stainless Steel Mirror (Door Posts min 90mm)

FLOOR

Artificial Granite Regal White

HANDRAIL

K2 Stainless Steel Mirror

MIRROR

Full Width / Full Width

CAR OPERATING PANEL



Future Trend T320

andreas zapatinas | design

Patent Pending

CEILING

Type: Special Ceiling T320 (Curved Steel Sheet White with hidden light) Light Type: 2 fluorescent tubes and LEDs

WALLS

Curved Steel Sheet 92YY Dulux

CORNERS - DOOR POSTS

Stainless Steel Mirror (Door Posts min 110mm)

FLOOR

Laminate 2497

HANDRAIL

K2 Stainless Steel Mirror

MIRROR

Full Width / Full Width

CAR OPERATING PANEL







KLEEMANN

700 s e r i e s



500 s e r i e s



T310



T320

300 series







$\frac{\text{Modern Life}}{\text{L710}}$

CEILING

Type: Special Ceiling L710 (with fiber optics and spots)
Material: Stainless Steel Mirror Light Type: 10 spots and fiber optics

WALLS

Combination of Stainless Steel Checks and Special HP Laminate 21/370

CORNERS – SHADOW GAPS – SKIRTINGS

Inward Curves, Shadow gaps and Skirtings Stainless Steel Checks

FLOOR

Artificial Granite Regal Red

HANDRAIL

105 Stainless Steel Mirror


MIRROR

Half Width / Full Width

CAR OPERATING PANEL

AKC BES Stainless Steel Satin with Blue Line







$\frac{\text{Modern Life}}{L720}$

CEILING

Type: Special Ceiling L720 (with chandelier L720 and 2 sconces L720) Material: Stainless Steel Mirror Light Type: Chandelier L720 and 2 sconces L720

WALLS

Special Sheet Deco Line 16 (anthracite)

CORNERS - SKIRTINGS

Stainless Steel Satin

FLOOR

Artificial Granite Regal White

HANDRAIL

105 Stainless Steel Satin

MIRROR

Full Width / Full Width

CAR OPERATING PANEL

AKC BES Stainless Steel Satin with Blue Line



$\frac{\text{Modern Life}}{\text{L510}}$

CEILING

Type: 015 Material: Stainless Steel Mirror Light Type: 4 fluorescent tubes

WALLS

Yellow Glass

CORNERS - SKIRTINGS

Stainless Steel Mirror

FLOOR

Elastic Black Metal

HANDRAIL


105 Stainless Steel Mirror

MIRROR

Full Width / Half Width

CAR OPERATING PANEL







$\frac{\text{Modern Life}}{L520}$

CEILING

Type: Special Ceiling L520 (Curved Steel Sheet White)

WALLS

Material: Combination of Stainless Steel Satin and Lightened White Plexiglass Light Type: LED Lines

CORNERS - SKIRTINGS

Stainless Steel Satin

FLOOR

Linoleum 6674

HANDRAIL

K2 Stainless Steel Mirror

MIRROR

Full Width / Full Width

CAR OPERATING PANEL



$\frac{\text{Modern Life}}{L530}$

CEILING

Type: 014 Steel Mirror

Material: Stainless Steel Mirror Light Type: 4 fluorescent tubes

WALLS

Material: Combination of Stainless Steel Mirror (Back) and Satin (Sides)

SHADOW GAPS - CORNERS -SKIRTINGS

Stainless Steel Mirror

FLOOR

Laminate 37372

HANDRAIL

K2 Stainless Steel Mirror

MIRROR

Half Width / Full Width

CAR OPERATING PANEL







$\frac{\text{Modern Life}}{L310}$

CEILING

Type: 010 Material: Stainless Steel Mirror Light Type: 3 fluorescent tubes

WALLS

Material: Stainless Steel Satin

SKIRTINGS

Stainless Steel Satin

FLOOR

Linoleum 6674

HANDRAIL

K5

MIRROR

Half Width / Full Width

CAR OPERATING PANEL



$\frac{\text{Modern Life}}{L320}$

CEILING

Type: 05 Material: Stainless Steel Satin and plexiglass Light Type: 3 fluorescent tubes

WALLS

Skinplate PPS13

SKIRTINGS

Stainless Steel Satin

FLOOR

Elastic Anthracite 6727

HANDRAIL

K2 Aluminium

MIRROR

Full Width / Half Width

CAR OPERATING PANEL





L720




L520

L 530



L710











L310







CEILING

Type: Special Ceiling A710 (with two Sconces A710) Material: Stainless Steel Bronze Mirror Light Type: 3 fluorescent tubes and two sconces A710

WALLS

Special Sheet Leather Leguan Copper 18

CORNERS – SKIRTINGS

Inward Curves, Skirtings Stainless Steel Bronze Satin

FLOOR

Laminate 2497

HANDRAIL


102 Stainless Steel Bronze Mirror


MIRROR

Rustic, Full Width / Half Width

CAR OPERATING PANEL

AKC BES Stainless Steel Bronze Satin with Blue Line







CEILING

Type: 07 with 6 spots Material: Stainless Steel Bronze Mirror Light Type: 6 spots

WALLS

Wallpaper ULF MORITZ Nr. 70878

CORNERS – SKIRTINGS

Stainless Steel Bronze Mirror

FLOOR

Artificial Granite Wood Eboni

HANDRAIL

103 Stainless Steel Bronze mirror

MIRROR

Rustic, Full Width / Half Width

CAR OPERATING PANEL

AKC BES Stainless Steel Bronze Satin with Blue Line



CEILING

Type: 014

Material: Stainless Steel Mirror Light Type: 4 fluorescent tubes

WALLS

Polished Oak finishing

SHADOW GAPS – SKIRTINGS

Stainless Steel Mirror

FLOOR

Artificial Granite Daino Reale


HANDRAIL

K2 Wooden

MIRROR

3/4 Height / Full length

CAR OPERATING PANEL







$\frac{\text{Classic Athena}}{A520}$

CEILING

Type: 03 with plexiglass defuser Material: Stainless Steel Mirror Light Type: 2 fluorescent tubes + 4 spots

WALLS

Artificial Leather 7004

CORNERS - SHADOW GAPS - SKIR - INGS Inward Curves, Shadow gaps and Skirtings Stainless Steel Mirror

FLOOR

Ceramic Tiles Aris

HANDRAIL

K3 Stainless Steel Mirror

MIRROR

Full Width / Full Width

CAR OPERATING PANEL



CEILING

Type: 03 with milky plexiglass Material: Stainless Steel Mirror Light Type: 2 fluorescent tubes + 4 spots

WALLS

m. 1785 split panels

CORNERS -SHADOW GAPS - SKIRTINGS

Stainless Steel Mirror

FLOOR

Ceramic Tiles Atlas

HANDRAIL

K3 Stainless Steel Mirror

MIRROR

Full Width / Full Width

CAR OPERATING PANEL

FPY Stainless Steel Mirror with Blue Line







$\frac{\text{Classic Athena}}{A310}$

CEILING

Type: 05 Material: Stainless Steel Mirror and plexiglass Light Type: 3 fluorescent tubes

WALLS

Laminate (DU) 5610 HG

CORNERS - SKIRTINGS

Stainless Steel Satin

FLOOR

Elastic Black Metal

HANDRAIL

K4 Stainless Steel Satin

MIRROR

Half Width / Full Width

CAR OPERATING PANEL



CEILING

Type: 010

Material: White Steel Sheet Light Type: 2 fluorescent tubes

WALLS

Skinplate A90GTA

CORNERS - SKIRTINGS

Skinplate PPS93

FLOOR

Elastic Black Metal

HANDRAIL

K2 Aluminium

MIRROR

Half Width / Full Width

CAR OPERATING PANEL







A520





A320



A710



Classic Athena

series









A310





<u>Panoramic</u>

Cabins







mushroom panoramic



Panoramic

Cabins







polygonal panoramic



round panoramic





Future
Doors



Future

Doors



F 710 Semiautomatic Landing Door



Semiautomatic Landing Door




F 310 Semiautomatic Landing Door

Wide range of colours, finishing materials glasses and handrails to choose from



Future Doors



Bus Big Vision Folding Cabin Door Available in multiple selection of materials



Automatic Full Glass Landing / Cabin Door with Blue Line







andreas zapatinas | design (M710 & M510)

Modern Doors



M710 Semiautomatic Landing Door



Semiautomatic Landing Door



Semiautomatic Landing Door



Modern

Doors



Bus Stainless Steel Folding Cabin Door



Automatic Big Vision Landing / Cabin Door with Blue Line

Available in multiple selection of materials









Classic

Doors



Semiautomatic Landing Door



Semiautomatic Landing Door



Semiautomatic Landing Door



Classic

Doors



C310 Semiautomatic Landing Door Available in multiple selection of materials



Bus Skinplate Folding Cabin Door



Automatic Stainless Steel Landing / Cabin Door with Blue Line



Ceilings

























013

014








015

Special T320

Special T310

Painted Steel Sheet





Future Trend Interior materials Walls



HP Laminates













Modern Life Interior materials walls

(Puri) 5000

(Puri) 5646

(Puri) 9975

(Arpa) 1869

(Arpa) 2541

(Du) 1715VV













Microlin 387 Special HP Laminates

Cresp Due1521

Microline 659

M. Righe 2 441

Mandarin 259













Stainless Steel













Artificial Leather



Blue Satin

B/A Linen Wallpapers





70876



70854



9001

Special Sheets

8006







Punch Line 3D 17







Leather 3D 20 Multistyle 12

Structure Line 15

Punch Line 3D 22

Punch Line 3D 22

Rubber Floors



Black



Grey



Brown



Beige



anthracite 6727



griffon 6768



Modern Life Interior materials floors





Estia



Aris



Hermes



Nero



Zeus



Floor Laminate



3124



3121



3127



2221



3126



37372



2616



2497



2575

Artificial Granites



Regal Pink



Regal Beige



Regal White



Regal Red



Regal Black



Classic Athena Interior materials walls

HP Laminates



(Du) 5610 HG



(Du) 5372 HG



(Du) 5410 SO



(AB) 1306 HG



(Du) 7401 HG



(Du) 6254 HG



meg 718 New



Lucida 580



626 Noce



641 Melo



621 Teres



644 Brown

Fire Rated Laminates



(AB) 1133 SO



(AB) 1643 FL



(AB) 813 FN

Skinplates



Wood Imitation



Brown

Wallpapers



71720 **Artificial Leather**





70831



7004



9004



2775



5104



7006





Mahogany Touch 28 Structure Line 19





Leather Line 17



News 07 22

Rubber Floors



6674 **Ceramic Tiles**



6603



6602



Elastic Black Metal



Classic Athena Interior materials floors



Gkrizio





Floor Laminate



3124 3121





3127



2221



3126





2616 2497 **Artificial Granites**





2575



Wood eboni



Cremo



Greek Pentelikon



Nero Markuinia



Rosa Portogallo



2Daino Realle





